

- All homework appears on your **SIMS Student application** on your phones. You can use this to monitor what work needs completing and by when.
- Going on the **SIMS website** (**NOT** your App) will allow you to do some more things:
 - Get more detail on the work set.
 - Open and save attached documents.
 - Let you submit back your completed work.
 - Let you (and your parents) see what work is done and what is still due.

This guide has **four** sections:

- Section 1 How to Access the SIMS Student Website
- Section 2 How to Complete Homework Through the SIMS Student Website
- Section 3 How to Complete Homework via the automated emails.
- Section 4 Troubleshooting

Section 1 – How to Access the SIMS Student Website


There are TWO ways you can access SIMS Student Website

Method 1: By the Internet

- 1. Go to https://www.sims-student.co.uk
- 2. *Click on* the Microsoft logo
- 3. Enter your *Holt email address* and password (used to log into a school computer)
- 4. You will be directed to your *Home Page*. Now go to **Section 2** below.

Method 2: By the School Launchpad

1. Open Google Chrome from a school computer. You will see the Launchpad



- 2. Click on SIMS Student.
- 3. If you need to login *Click on* 🚦 the Microsoft logo
- 4. Enter your *Holt email address* and password (used to log into a school computer)
- 5. You will be directed to your *Home Page*. Now go to **Section 2** below.

Section 2 – How to do Homework Through SIMS Student



Log in to **SIMS Student** on your computer or laptop as shown in Section 1 (**NOT** the App) and you will open the **SIMS Student Homepage**. Click on **Homework**.

Click on the homework you want to do, and it will open- see page below. Follow the instructions from the teacher in the **Description** box

If you need to work on an attached document, **click** on the attachment and download it.

-				
A	Home	Due Handed In History - W/c 23rd March French Re	Refresh	PLEASE IGNCRE - FAKE HOMEWORK - USER GUIDE
í	School Details	Set by Miss C N Saletes on 23rd March 20		set by Mr J Archer 2nd April 2020
	ochoor Belaiis	Monday	6th April 2020	
X	Messages	French - French week 2 Set by Miss R M Bradford on 30th March 20	20	Description: Please download to SIMS Student for marking.
	Calendar	Music - MUSIC Year 8 Lesson 2 Sch Set by Mr R J Page on 30th March 2020	iool	Attachments:
6	Homework	Tuesday	7th April 202	
2	Activities	Russian - FAKE HOMEWORK 5 Set by Mr P White on 31st March 2020		Submit
	Reports	Thursday	9th April 2020	Drag files here or press "Upload"
	Timetable	Science - PLEASE IGNORE - FAKE	ном	Upload
123	SIMS Options	Friday	10th April 2020	Set if for maxing
		Comp Sci - Python Assessment Set by Mr A Cottle on 1st April 2020		
		Monday	20th April 2020	

Save it on your computer (why not set up a subject folder) and complete the homework. When finished and saved, you can then click on the **Upload button** in SIMS Homework (make sure you upload it to the correct homework) and upload the file from where you saved it on your computer. When uploaded, click the '**Submit for Marking**' button and it will be uploaded for your teacher to see it and mark it.

_						
A	Home	Due Handed In	Refresh	PLEASE IGNON 5 - FAKE HOMEWORK - USER GUIDE		
i	School Details	History - W/c 23rd March French Revolu Set by Miss C N Saletes on 23rd March 2020		Science set by Mr J Archer on 2nd April 2020		
	ochoor Details	Monday	6th April 2020	Due on 9th April 2020		
X	Messages	French - French week 2 Set by Miss R M Bradford on 30th March 2020	D	Description: Please download the attached, converte the homework, and upload to SIMS Student for		
	Calendar	Music - MUSIC Year 8 Lesson 2 Scho Set by Mr R J Page on 30th March 2020	ol	marking. Attachments:		
ø	Homework	Tuesday	7th April 2020			
2	Activities	Russian - FAKE HOMEWORK 5 Set by Mr P White on 31st March 2020	1	Submit		
Ľ	Reports	Thursday	9th April 2020			
Ĩ	Timetable	Science - PLEASE IGNORE - FAKE He Set by Mr J Archer on 2nd April 2020	ом	Drag files here or press "Upload"		
123	SIMS Options	Friday	10th April 2020	Submit for Marking		
		Comp Sci - Python Assessment Set by Mr A Cottle on 1st April 2020		Submit for warking		
		Monday	20th April 2020	Privacy	Policy	

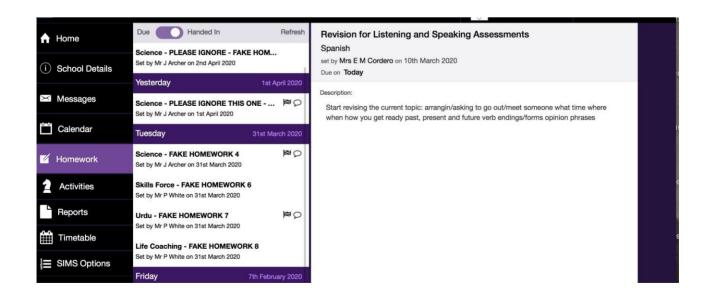
When you submit the homework for marking it moves from the:

Due Page

> Handed In Page.

You can switch between the two by sliding the toggle over at the top of the screen. Don't forget to switch it back again to see your homework. Teachers can give a grade and comment on the completed homework that will show in **SIMS Student** and **SIMS Parent**.

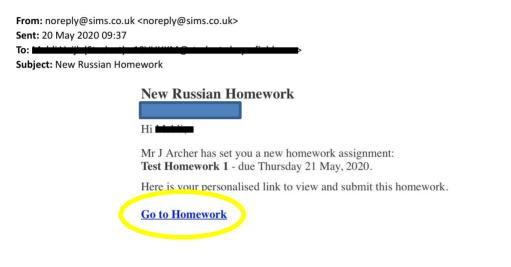
to the



The teacher may request that you hand the homework in instead of uploading – please make sure you read the instructions that the teacher has provided and only upload if they have requested it.

Section 3 – How to do Homework via the automated emails.

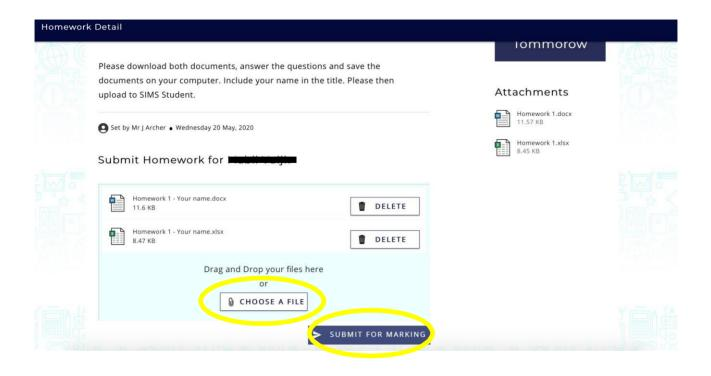
When homework is set by a teacher, an email is sent to your Holt email address with a link to that homework.



Click on <u>Go to Homework</u> to open the homework.

Homework	(Detail		
	Test Homework 1		
	Russian • Due Thursday 21 May, 2020		
	Homework Description	Due Tommorow	
	Please download both documents, answer the questions and save the documents on your computer. Include your name in the title. Please then upload to SIMS Student.	Attachments	
	Set by Mr J Archer • Wednesday 20 May, 2020	Homework 1.docx 11.57 KB	
	Submit Homework for Make State	8.45 KB	
	Drag and Drop your files here or		
	CHOOSE A FILE		

The instructions will be in the Homework Description section. In this example you need to download the attachments, complete the work, and save it to a folder on your computer to allow you to upload the work so the teacher can mark it. Why not create a homework folder on your computer so you know where to find it? Please include your name in the title when saving it.



To upload the homework when it is completed, click CHOOSE A FILE and then navigate to where you saved the file(s) and upload the homework. Please ensure you upload the correct homework. Also ensure you add all the files for the homework as you can only do one upload per homework.

Homework	Detail			
O C Law	Please download both documents, ans documents on your computer. Include upload to SIMS Student.	Attachments		
	Set by Mr J Archer • Wednesday 20 May, 2020		Homework 1.docx 11.57 KB	
	Submit Homework for Mab	Please confirm that you are submitting Russian homework for	Homework 1.xlsx 8.45 KB	
	Homework 1 - Your name.docx 11.6 KB	CANCEL CONFIRM AND SUBMIT		
	Homework 1 - Your name.xlsx 8.47 KB	DELETE		
		op your files here or DOSE A FILE		
富能		SUBMIT FOR MARKING		

A pop-up box will appear to check that you are adding the correct work. Click CONFIRM AND SUBMIT. You will then get the following confirmation screen:

Test Homework 1	
Russian • Due Thursday 21 May, 2020	
Homework Description	
Dear Student,	Handed in
Please download both documents, answer the questions and save the	
documents on your computer. Include your name in the title. Please then	Attachments
upload to SIMS Student.	Homework 1.docx 11.57 KB
Set by Mr J Archer • Wednesday 20 May, 2020	Homework 1.xlsx 8.45 KB
Homework Submitted for Heist Calif	

submitted this homework on Wednesday 20 May, 2020

Some work is set to be handed in in class. This will be made clear in the instructions and you won't be able to upload work.

Section 4 – Troubleshooting

I've got an automated homework email, but it isn't showing on my SIMS Student

account. The automated emails are sent when the homework is set by the teacher even if they set it for a future date. It's a frustrating quirk in the system.

The automated emails only show a blank page when I click on the link.

In this instance please only access the homework via the SIMS Student website as shown in Section 2.

I can't see an upload button, or it won't let me upload when doing homework in SIMS Student even though the teacher has requested it.

Please make sure you are accessing the homework via the Homework section on SIMS Student and not the Messages section.

It won't let me drag files into the upload section when doing homework via the automated emails.

Click on the CHOOSE A FILE button and add the files from where you saved them on your computer.

I can't log in to SIMS Student

Please ensure you have followed the instructions in Section 1, including your full Holt email address and choosing 'Sign in with Microsoft.'

If you have and it still won't let you log in, try changing your browser. For example, if it doesn't work through Chrome then try Safari or Microsoft Edge, depending on your computer.

I'm using an iPad

Please log in to SIMS Student using Safari as shown in Section 2. You cannot upload and download homework via the SIMS Student App.